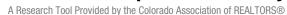
Local Market Update for January 2021







Dolores County

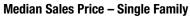
Contact the Four Corners Board of REALTORS® for more detailed local statistics or to find a REALTOR® in the area.

Single Family	January			Year to Date			
Key Metrics	2020	2021	Percent Change from Previous Year	Thru 01-2020	Thru 01-2021	Percent Change from Previous Year	
New Listings	4	2	- 50.0%	4	2	- 50.0%	
Sold Listings	0	1		0	1		
Median Sales Price*	\$0	\$135,000		\$0	\$135,000		
Average Sales Price*	\$0	\$135,000		\$0	\$135,000		
Percent of List Price Received*	0.0%	100.0%		0.0%	100.0%		
Days on Market Until Sale	0	37		0	37		
Inventory of Homes for Sale	28	16	- 42.9%				
Months Supply of Inventory	16.8	7.3	- 56.5%				

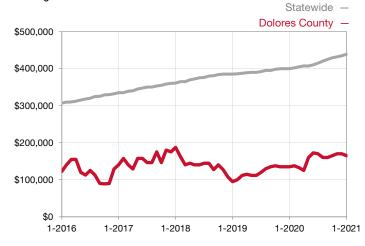
^{*} Does not account for seller concessions and/or down payment assistance. | Activity for one month can sometimes look extreme due to small sample size.

Townhouse/Condo	January			Year to Date			
Key Metrics	2020	2021	Percent Change from Previous Year	Thru 01-2020	Thru 01-2021	Percent Change from Previous Year	
New Listings	0	0		0	0		
Sold Listings	0	0		0	0		
Median Sales Price*	\$0	\$0		\$0	\$0		
Average Sales Price*	\$0	\$0		\$0	\$0		
Percent of List Price Received*	0.0%	0.0%		0.0%	0.0%		
Days on Market Until Sale	0	0		0	0		
Inventory of Homes for Sale	0	0					
Months Supply of Inventory	0.0	0.0					

^{*} Does not account for seller concessions and/or down payment assistance. | Activity for one month can sometimes look extreme due to small sample size.



Rolling 12-Month Calculation



Median Sales Price - Townhouse-Condo

Rolling 12-Month Calculation

