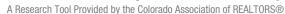
Local Market Update for January 2021







Hinsdale County

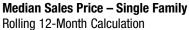
Contact the Gunnison Country Association of REALTORS® for more detailed local statistics or to find a REALTOR® in the area.

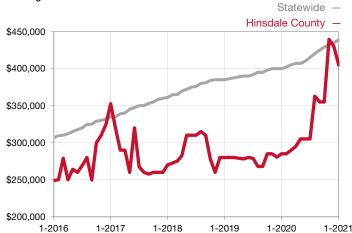
Single Family	January			Year to Date			
Key Metrics	2020	2021	Percent Change from Previous Year	Thru 01-2020	Thru 01-2021	Percent Change from Previous Year	
New Listings	0	1		0	1		
Sold Listings	3	1	- 66.7%	3	1	- 66.7%	
Median Sales Price*	\$470,000	\$400,000	- 14.9%	\$470,000	\$400,000	- 14.9%	
Average Sales Price*	\$446,667	\$400,000	- 10.4%	\$446,667	\$400,000	- 10.4%	
Percent of List Price Received*	92.8%	95.2%	+ 2.6%	92.8%	95.2%	+ 2.6%	
Days on Market Until Sale	175	226	+ 29.1%	175	226	+ 29.1%	
Inventory of Homes for Sale	44	19	- 56.8%				
Months Supply of Inventory	17.2	4.9	- 71.5%				

^{*} Does not account for seller concessions and/or down payment assistance. | Activity for one month can sometimes look extreme due to small sample size.

Townhouse/Condo	January			Year to Date			
Key Metrics	2020	2021	Percent Change from Previous Year	Thru 01-2020	Thru 01-2021	Percent Change from Previous Year	
New Listings	0	0		0	0		
Sold Listings	0	0		0	0		
Median Sales Price*	\$0	\$0		\$0	\$0		
Average Sales Price*	\$0	\$0		\$0	\$0		
Percent of List Price Received*	0.0%	0.0%		0.0%	0.0%		
Days on Market Until Sale	0	0		0	0		
Inventory of Homes for Sale	0	0					
Months Supply of Inventory	0.0	0.0					

^{*} Does not account for seller concessions and/or down payment assistance. | Activity for one month can sometimes look extreme due to small sample size.





Median Sales Price - Townhouse-Condo

