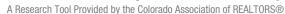
Local Market Update for January 2021





Not all agents are the same!





Weld County

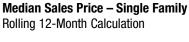
Contact the Fort Collins Board of REALTORS®, Greeley Area REALTOR® Association, Longmont Association of REALTORS®, Boulder Area REALTOR® Association, or Northern Colorado Commercial Association of REALTORS® for more detailed local statistics or to find a REALTOR® in the area.

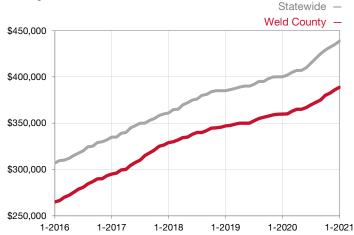
Single Family	January			Year to Date			
Key Metrics	2020	2021	Percent Change from Previous Year	Thru 01-2020	Thru 01-2021	Percent Change from Previous Year	
New Listings	588	543	- 7.7%	588	543	- 7.7%	
Sold Listings	408	451	+ 10.5%	408	451	+ 10.5%	
Median Sales Price*	\$360,000	\$405,590	+ 12.7%	\$360,000	\$405,590	+ 12.7%	
Average Sales Price*	\$392,656	\$443,356	+ 12.9%	\$392,656	\$443,356	+ 12.9%	
Percent of List Price Received*	98.9%	100.4%	+ 1.5%	98.9%	100.4%	+ 1.5%	
Days on Market Until Sale	62	53	- 14.5%	62	53	- 14.5%	
Inventory of Homes for Sale	1,054	533	- 49.4%				
Months Supply of Inventory	1.8	0.9	- 50.0%				

^{*} Does not account for seller concessions and/or down payment assistance. | Activity for one month can sometimes look extreme due to small sample size.

Townhouse/Condo	January			Year to Date			
Key Metrics	2020	2021	Percent Change from Previous Year	Thru 01-2020	Thru 01-2021	Percent Change from Previous Year	
New Listings	60	80	+ 33.3%	60	80	+ 33.3%	
Sold Listings	31	49	+ 58.1%	31	49	+ 58.1%	
Median Sales Price*	\$255,000	\$286,150	+ 12.2%	\$255,000	\$286,150	+ 12.2%	
Average Sales Price*	\$262,239	\$280,642	+ 7.0%	\$262,239	\$280,642	+ 7.0%	
Percent of List Price Received*	98.9%	99.3%	+ 0.4%	98.9%	99.3%	+ 0.4%	
Days on Market Until Sale	68	84	+ 23.5%	68	84	+ 23.5%	
Inventory of Homes for Sale	89	47	- 47.2%				
Months Supply of Inventory	1.8	0.8	- 55.6%				

^{*} Does not account for seller concessions and/or down payment assistance. | Activity for one month can sometimes look extreme due to small sample size.





Median Sales Price - Townhouse-Condo

