Local Market Update – December 2020 A RESEARCH TOOL PROVIDED BY THE COLUMBUS REALTORS®

A RESEARCH TOOL PROVIDED BY THE COLUMBUS REALTORS® BASED ON RESIDENTIAL LISTING DATA ONLY



2019 2020

Gahanna Jefferson City School District

Franklin County

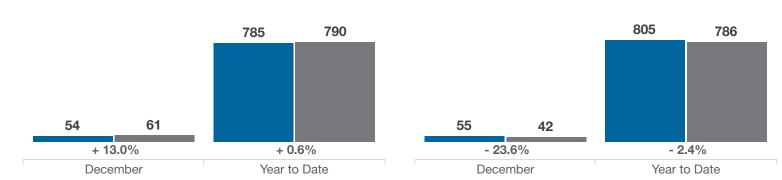
		December			Year to Date	
Key Metrics	2019	2020	% Change	Thru 12-2019	Thru 12-2020	% Change
Closed Sales	54	61	+ 13.0%	785	790	+ 0.6%
In Contracts	55	42	- 23.6%	805	786	- 2.4%
Average Sales Price*	\$353,911	\$353,655	- 0.1%	\$290,687	\$314,926	+ 8.3%
Median Sales Price*	\$270,000	\$295,000	+ 9.3%	\$253,000	\$279,995	+ 10.7%
Average Price Per Square Foot*	\$158.53	\$151.04	- 4.7%	\$139.62	\$149.36	+ 7.0%
Percent of Original List Price Received*	97.3%	101.1%	+ 3.9%	98.2%	100.0%	+ 1.8%
Percent of Last List Price Received*	99.9%	101.1%	+ 1.2%	99.6%	100.6%	+ 1.0%
Days on Market Until Sale	36	15	- 58.3%	27	22	- 18.5%
New Listings	39	38	- 2.6%	899	803	- 10.7%
Median List Price of New Listings	\$265,000	\$247,350	- 6.7%	\$265,000	\$279,900	+ 5.6%
Median List Price at Time of Sale	\$269,450	\$299,900	+ 11.3%	\$255,000	\$279,000	+ 9.4%
Inventory of Homes for Sale	67	39	- 41.8%			
Months Supply of Inventory	1.0	0.6	- 40.0%			

* Does not account for sale concessions and/or downpayment assistance. | Percent changes are calculated using rounded figures and can sometimes look extreme due to small sample size.

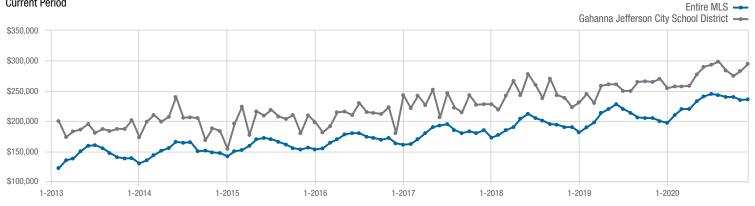
2019 2020

In Contracts

Closed Sales



Median Sales Price



Each data point represents the median sales price in a given month.

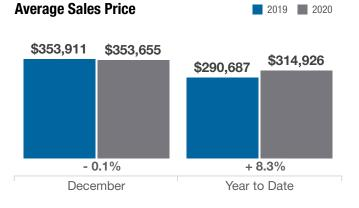
Local Market Update – December 2020 A RESEARCH TOOL PROVIDED BY THE COLUMBUS REALTORS®

BASED ON RESIDENTIAL LISTING DATA ONLY

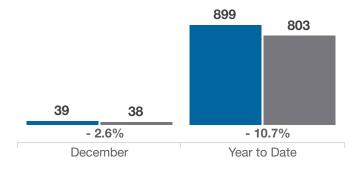


Gahanna Jefferson City School District

Franklin County

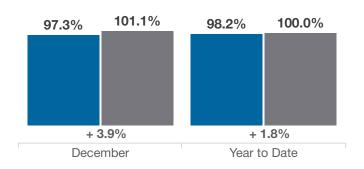


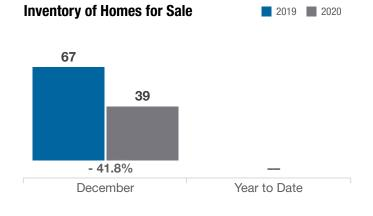
New Listings 2019 2020



Pct. Of Orig. List Price Received

2019 2020





Single Family Sales

2019 2020

