Local Market Update for November 2023



A RESEARCH TOOL PROVIDED BY THE CANOPY REALTOR® ASSOCIATION FOR MORE INFORMATION, CONTACT A REALTOR®

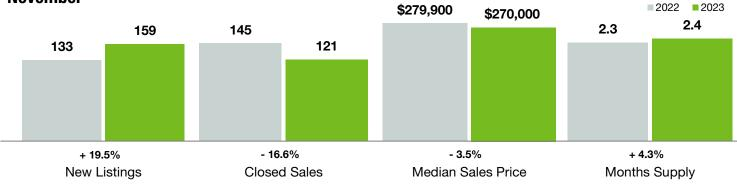
Rowan County

North Carolina

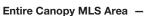
Key Metrics	November			Year to Date		
	2022	2023	Percent Change	Thru 11-2022	Thru 11-2023	Percent Change
New Listings	133	159	+ 19.5%	2,367	1,903	- 19.6%
Pending Sales	104	137	+ 31.7%	1,845	1,582	- 14.3%
Closed Sales	145	121	- 16.6%	1,955	1,539	- 21.3%
Median Sales Price*	\$279,900	\$270,000	- 3.5%	\$260,000	\$266,100	+ 2.3%
Average Sales Price*	\$304,121	\$283,960	- 6.6%	\$288,807	\$294,516	+ 2.0%
Percent of Original List Price Received*	96.3%	95.3%	- 1.0%	98.7%	95.8%	- 2.9%
List to Close	84	82	- 2.4%	72	82	+ 13.9%
Days on Market Until Sale	30	32	+ 6.7%	20	37	+ 85.0%
Cumulative Days on Market Until Sale	34	39	+ 14.7%	23	42	+ 82.6%
Average List Price	\$282,862	\$320,340	+ 13.2%	\$308,341	\$328,237	+ 6.5%
Inventory of Homes for Sale	382	334	- 12.6%			
Months Supply of Inventory	2.3	2.4	+ 4.3%			

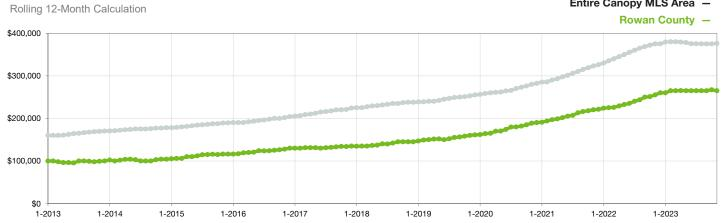
* Does not account for sale concessions and/or downpayment assistance. | Percent changes are calculated using rounded figures and can sometimes look extreme due to small sample size.





Median Sales Price





Current as of December 5, 2023. All data from Canopy MLS, Inc. Report provided by the Canopy Realtor® Association. Report © 2023 ShowingTime.