Local Market Update for November 2023



A RESEARCH TOOL PROVIDED BY THE CANOPY REALTOR® ASSOCIATION FOR MORE INFORMATION, CONTACT A REALTOR®

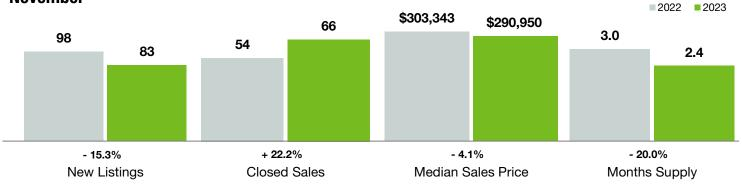
Stanly County

North Carolina

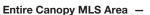
Key Metrics	November			Year to Date		
	2022	2023	Percent Change	Thru 11-2022	Thru 11-2023	Percent Change
New Listings	98	83	- 15.3%	1,217	1,046	- 14.1%
Pending Sales	62	52	- 16.1%	925	887	- 4.1%
Closed Sales	54	66	+ 22.2%	930	872	- 6.2%
Median Sales Price*	\$303,343	\$290,950	- 4.1%	\$290,000	\$300,000	+ 3.4%
Average Sales Price*	\$351,008	\$381,675	+ 8.7%	\$318,642	\$326,325	+ 2.4%
Percent of Original List Price Received*	94.9%	95.6%	+ 0.7%	98.0%	95.4%	- 2.7%
List to Close	109	78	- 28.4%	81	98	+ 21.0%
Days on Market Until Sale	30	37	+ 23.3%	22	48	+ 118.2%
Cumulative Days on Market Until Sale	33	45	+ 36.4%	21	53	+ 152.4%
Average List Price	\$316,752	\$401,879	+ 26.9%	\$326,868	\$360,745	+ 10.4%
Inventory of Homes for Sale	246	188	- 23.6%			
Months Supply of Inventory	3.0	2.4	- 20.0%			

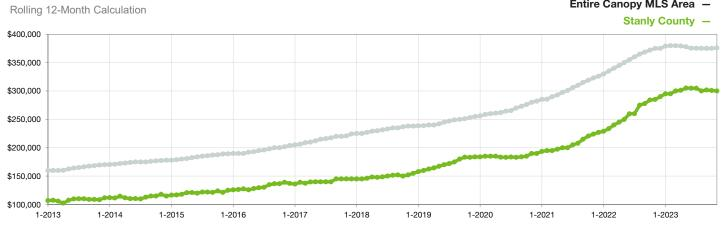
* Does not account for sale concessions and/or downpayment assistance. | Percent changes are calculated using rounded figures and can sometimes look extreme due to small sample size.

November



Median Sales Price





Current as of December 5, 2023. All data from Canopy MLS, Inc. Report provided by the Canopy Realtor® Association. Report © 2023 ShowingTime.