Local Market Update for January 2024

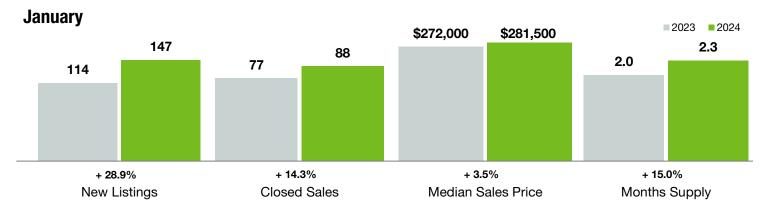
A RESEARCH TOOL PROVIDED BY THE CANOPY REALTOR® ASSOCIATION FOR MORE INFORMATION, CONTACT A REALTOR®

Gastonia

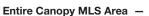
North Carolina

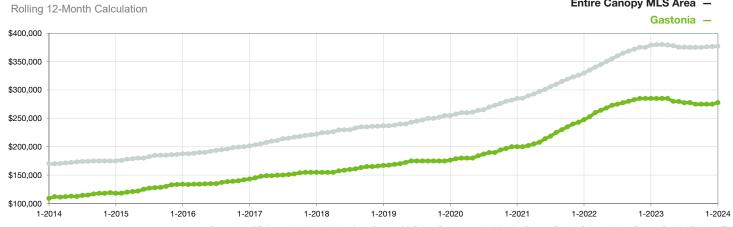
	January			Year to Date		
Key Metrics	2023	2024	Percent Change	Thru 1-2023	Thru 1-2024	Percent Change
New Listings	114	147	+ 28.9%	114	147	+ 28.9%
Pending Sales	112	147	+ 31.3%	112	147	+ 31.3%
Closed Sales	77	88	+ 14.3%	77	88	+ 14.3%
Median Sales Price*	\$272,000	\$281,500	+ 3.5%	\$272,000	\$281,500	+ 3.5%
Average Sales Price*	\$297,363	\$295,593	- 0.6%	\$297,363	\$295,593	- 0.6%
Percent of Original List Price Received*	93.9%	96.6%	+ 2.9%	93.9%	96.6%	+ 2.9%
List to Close	97	92	- 5.2%	97	92	- 5.2%
Days on Market Until Sale	49	43	- 12.2%	49	43	- 12.2%
Cumulative Days on Market Until Sale	56	49	- 12.5%	56	49	- 12.5%
Average List Price	\$294,733	\$339,961	+ 15.3%	\$294,733	\$339,961	+ 15.3%
Inventory of Homes for Sale	270	292	+ 8.1%			
Months Supply of Inventory	2.0	2.3	+ 15.0%			

* Does not account for sale concessions and/or downpayment assistance. | Percent changes are calculated using rounded figures and can sometimes look extreme due to small sample size.



Median Sales Price





Current as of February 5, 2024. All data from Canopy MLS, Inc. Report provided by the Canopy Realtor® Association. Report © 2024 ShowingTime.

