Local Market Update for June 2024



A RESEARCH TOOL PROVIDED BY THE CANOPY REALTOR® ASSOCIATION FOR MORE INFORMATION, CONTACT A REALTOR®

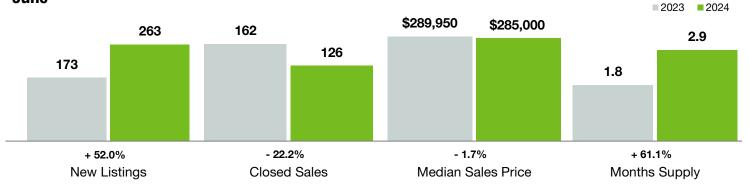
Rowan County

North Carolina

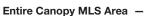
Key Metrics	June			Year to Date		
	2023	2024	Percent Change	Thru 6-2023	Thru 6-2024	Percent Change
New Listings	173	263	+ 52.0%	971	1,163	+ 19.8%
Pending Sales	133	182	+ 36.8%	893	895	+ 0.2%
Closed Sales	162	126	- 22.2%	862	770	- 10.7%
Median Sales Price*	\$289,950	\$285,000	- 1.7%	\$264,990	\$280,000	+ 5.7%
Average Sales Price*	\$293,656	\$348,153	+ 18.6%	\$289,807	\$325,431	+ 12.3%
Percent of Original List Price Received*	96.7%	94.3%	- 2.5%	95.4%	95.1%	- 0.3%
List to Close	77	86	+ 11.7%	86	92	+ 7.0%
Days on Market Until Sale	34	42	+ 23.5%	40	49	+ 22.5%
Cumulative Days on Market Until Sale	39	46	+ 17.9%	46	55	+ 19.6%
Average List Price	\$342,665	\$369,603	+ 7.9%	\$311,381	\$359,339	+ 15.4%
Inventory of Homes for Sale	263	402	+ 52.9%			
Months Supply of Inventory	1.8	2.9	+ 61.1%			

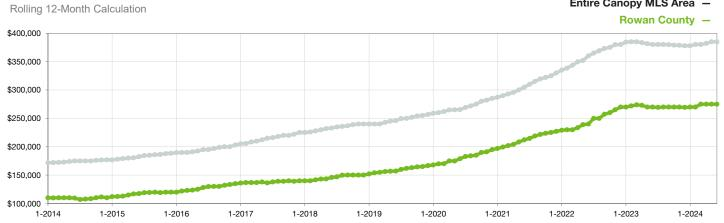
* Does not account for sale concessions and/or downpayment assistance. | Percent changes are calculated using rounded figures and can sometimes look extreme due to small sample size.

June



Median Sales Price





Current as of July 5, 2024. All data from Canopy MLS, Inc. Report provided by the Canopy Realtor® Association. Report © 2024 ShowingTime Plus, LLC.