Local Market Update for May 2025



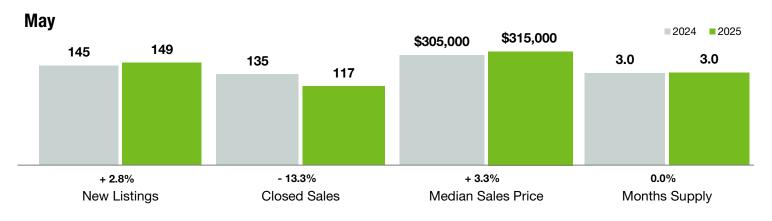
A RESEARCH TOOL PROVIDED BY THE CANOPY REALTOR® ASSOCIATION FOR MORE INFORMATION, CONTACT A REALTOR®

Statesville

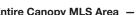
North Carolina

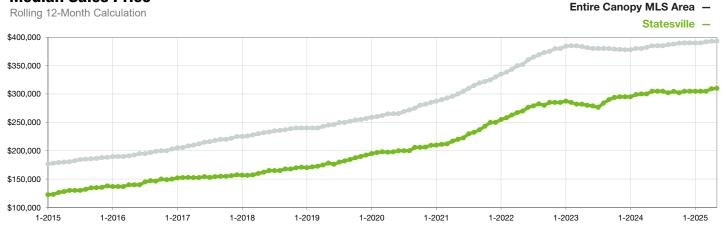
	Мау			Year to Date		
Key Metrics	2024	2025	Percent Change	Thru 5-2024	Thru 5-2025	Percent Change
New Listings	145	149	+ 2.8%	696	679	- 2.4%
Pending Sales	109	120	+ 10.1%	546	538	- 1.5%
Closed Sales	135	117	- 13.3%	530	452	- 14.7%
Median Sales Price*	\$305,000	\$315,000	+ 3.3%	\$302,000	\$310,000	+ 2.6%
Average Sales Price*	\$321,720	\$330,053	+ 2.6%	\$315,450	\$328,983	+ 4.3%
Percent of Original List Price Received*	95.2%	96.1 %	+ 0.9%	95.4%	95.0%	- 0.4%
List to Close	85	100	+ 17.6%	92	108	+ 17.4%
Days on Market Until Sale	43	54	+ 25.6%	47	63	+ 34.0%
Cumulative Days on Market Until Sale	49	66	+ 34.7%	52	72	+ 38.5%
Average List Price	\$354,603	\$386,525	+ 9.0%	\$348,217	\$380,372	+ 9.2%
Inventory of Homes for Sale	293	298	+ 1.7%			
Months Supply of Inventory	3.0	3.0	0.0%			

* Does not account for sale concessions and/or downpayment assistance. | Percent changes are calculated using rounded figures and can sometimes look extreme due to small sample size.



Median Sales Price





Current as of June 5, 2025. All data from Canopy MLS, Inc. Report provided by the Canopy Realtor® Association. Report © 2025 ShowingTime Plus, LLC.