Local Market Update for June 2025

A RESEARCH TOOL PROVIDED BY THE CANOPY REALTOR® ASSOCIATION FOR MORE INFORMATION, CONTACT A REALTOR®

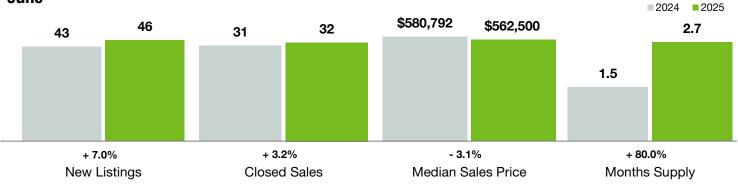
Mint Hill

North Carolina

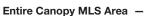
	June			Year to Date		
Key Metrics	2024	2025	Percent Change	Thru 6-2024	Thru 6-2025	Percent Change
New Listings	43	46	+ 7.0%	238	270	+ 13.4%
Pending Sales	29	41	+ 41.4%	210	204	- 2.9%
Closed Sales	31	32	+ 3.2%	209	180	- 13.9%
Median Sales Price*	\$580,792	\$562,500	- 3.1%	\$562,918	\$544,965	- 3.2%
Average Sales Price*	\$626,630	\$585,301	- 6.6%	\$571,354	\$568,799	- 0.4%
Percent of Original List Price Received*	98.6%	96.9%	- 1.7%	98.1%	97.2%	- 0.9%
List to Close	82	69	- 15.9%	87	89	+ 2.3%
Days on Market Until Sale	33	25	- 24.2%	33	45	+ 36.4%
Cumulative Days on Market Until Sale	33	34	+ 3.0%	35	52	+ 48.6%
Average List Price	\$695,469	\$660,493	- 5.0%	\$611,109	\$631,188	+ 3.3%
Inventory of Homes for Sale	55	85	+ 54.5%			
Months Supply of Inventory	1.5	2.7	+ 80.0%			

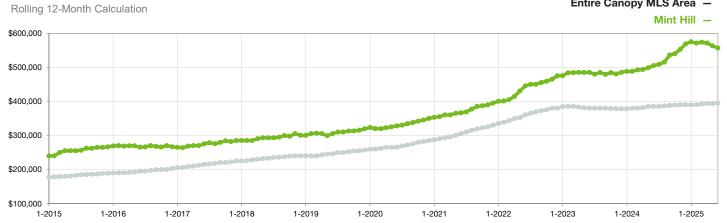
* Does not account for sale concessions and/or downpayment assistance. | Percent changes are calculated using rounded figures and can sometimes look extreme due to small sample size.





Median Sales Price





Current as of July 5, 2025. All data from Canopy MLS, Inc. Report provided by the Canopy Realtor® Association. Report © 2025 ShowingTime Plus, LLC.